Gas Transmission

NTSCMF

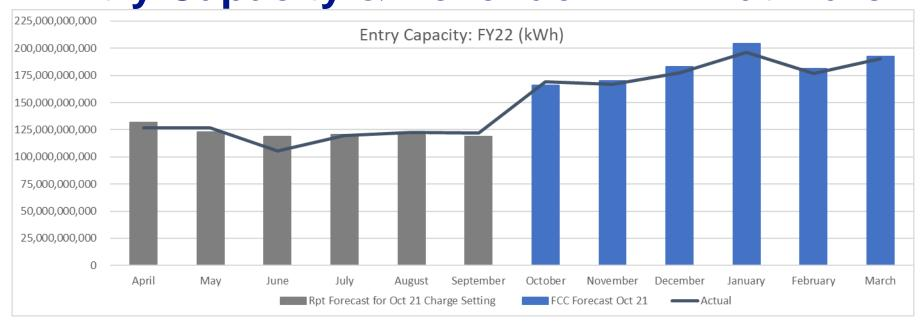
Capacity and Revenue Monitoring – Monthly Update

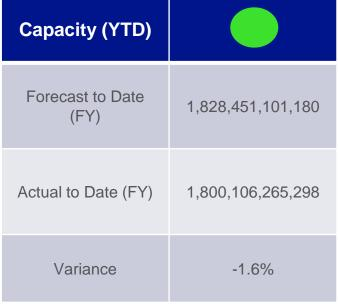
07 June 2022

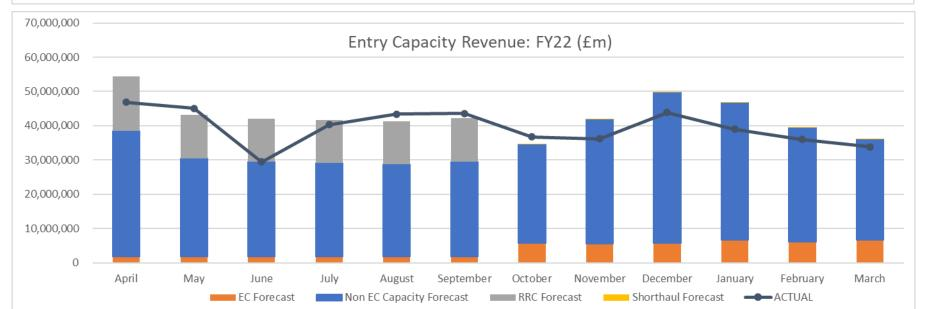
national**grid**



Entry Capacity & Revenue FY22 – at March 2022

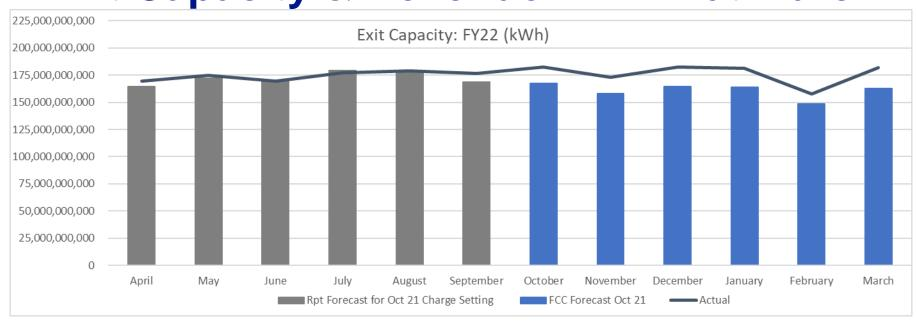


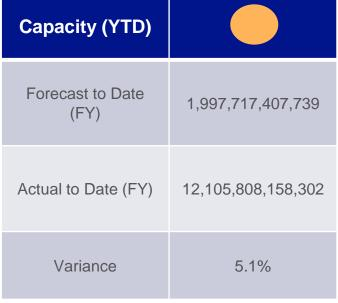


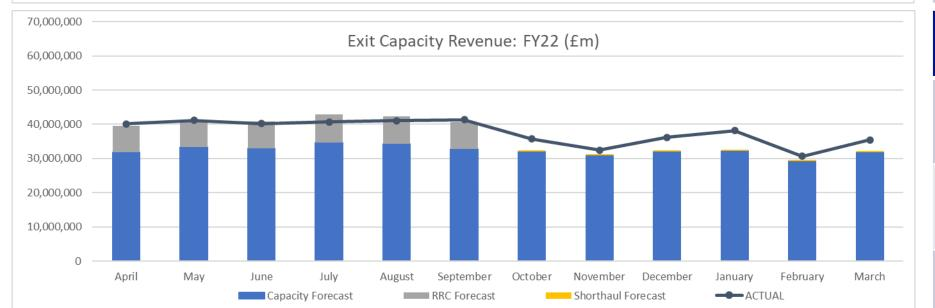


Revenue (YTD)	
Forecast to Date (FY)	£477.3m
Actual to Date (FY)	£440.5m
Variance	(£36.8m)

Exit Capacity & Revenue FY22 – at March 2022

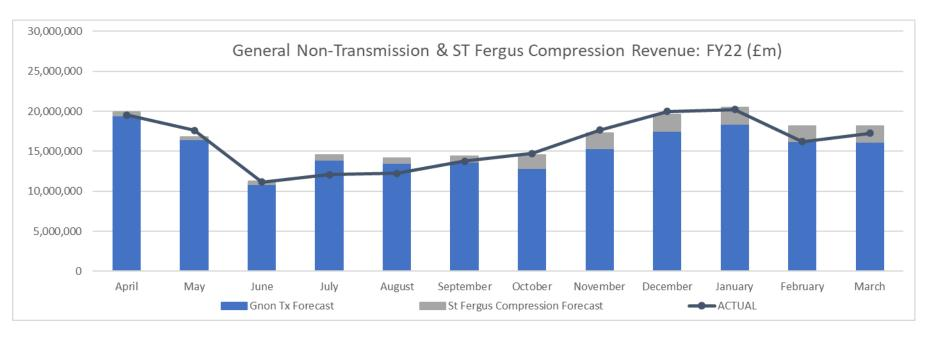






Revenue (YTD)	
Forecast to Date (FY)	£438.1m
Actual to Date (FY)	£453.4m
Variance	£15.3m

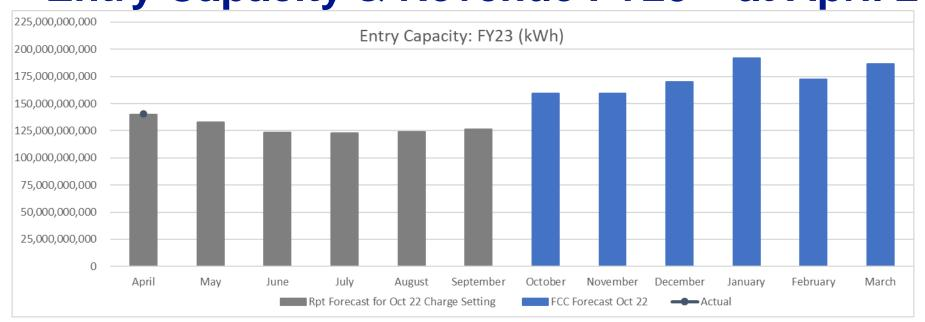
General Non-Transmission & St Fergus Compression Revenue FY22 – at March 2022

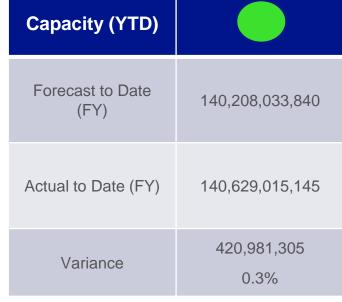


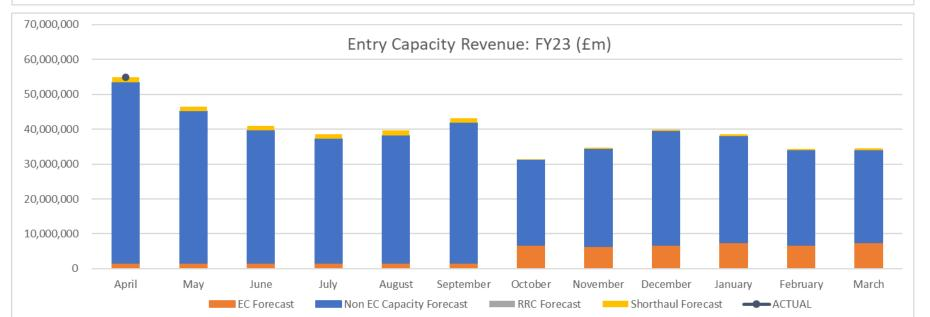
Revenue (YTD)	
Forecast to Date (FY)	£181.0m
Actual to Date (FY)	£175.1m
Variance	(£5.9m)

Note: This chart reflects the accuracy of charge setting (collection of revenues against target revenue at the time of charge setting) and does not reflect any additional costs / savings that may have been incurred within the Gas Year, e.g. Shrinkage Procurement Costs.

Entry Capacity & Revenue FY23 – at April 2022

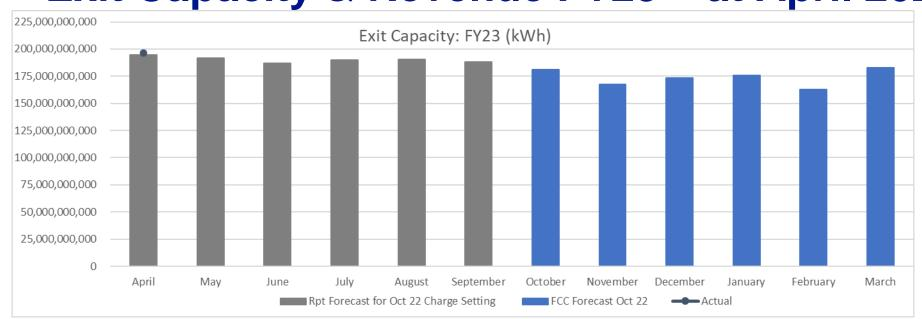


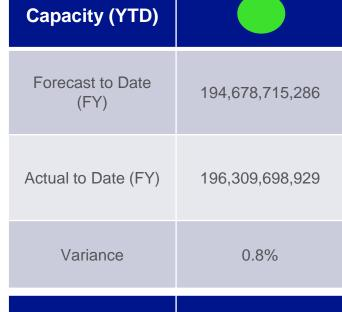


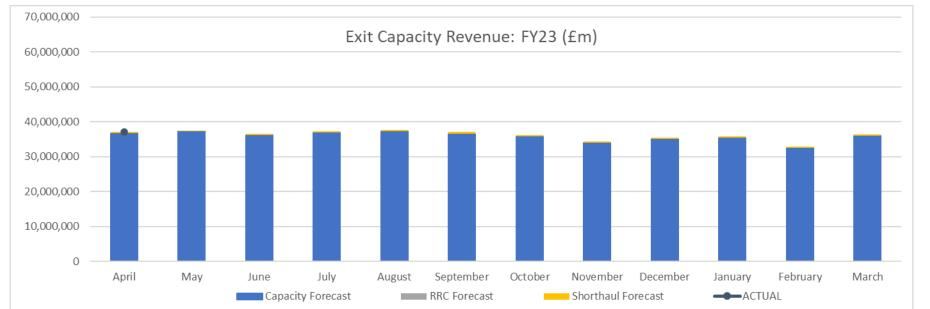


Revenue (YTD)	
Forecast to Date (FY)	£54.9m
Actual to Date (FY)	£54.9m
Variance	-

Exit Capacity & Revenue FY23 – at April 2022







Revenue (YTD)	
Forecast to Date (FY)	£37.1m
Actual to Date (FY)	£37.1m
Variance	-

Gas Transmission

Contacts



nationalgrid

Contacts

Colin Williams
Charging & Revenue Manager

Dave Bayliss Revenue Lead Kieran McGoldrick Senior Charging Officer

Colin.williams@nationalgrid.com

Dave.bayliss@nationalgrid.com

Kieran.mcgoldrick@nationalgrid.com

General Questions

General Regulatory Change Queries box.gsoconsulations@nationalgrid.com

General Charging Queries box.NTSGasCharges@nationalgrid.com

General Capacity Queries box.capacityauctions@nationalgrid.com

National Grid

nationalgrid