

Best viewed in slide show mode (F5)

Energy Balancing Credit Committee Operational Stats

Operational Stats for September 2018 Created Date - 11th October 2018 Pack No. - 10/18 Created By - Sharon McBride

Distribution list - Mark Cockayne Sandra Dworkin Satpal Kalsi Loraine O'Shaughnessy Rehana Begum Dan Donovan

Confidential



X<>Serve

Click on each link to be taken to the page. (in slide show view only)

- Page 3 <u>Summary Page</u>
- Page 5 Cash Collection Stats
- Page 7 Cash Call Stats Monthly & Yearly Analysis
- Page 8 Cash Call Stats Issued & Paid
- •Page 9 Cash Call Stats Failure to Pay Cash Call Notices
- •Page 10 Cash Call Stats Failure to Pay Cash Call Notices Unpaid
- •Page 11 Cash Call Stats Yearly Analysis + Issued & Withdrawn
- •Page 12 Cash Call Stats Re-issued Cash Calls
- •Page 13 Cash Call Stats Revised Cash Calls
- •Page 14 Cash Call Stats % Cash Calls Issued
- •Page 15 Security Renewals Monthly Performance
- •Page 16 <u>Late Paid Interest</u>
- •Page 17 <u>FI Aggregate Limits</u>

Summary Page



(in slide show view only)

Last Months Pack:- Aug-18

Last Months Cash Calls -

Total Issued	5
Issued & Appealed	2
Re-Issued	0
Withdrawn	2
Revised	0
Issued & Paid on due date	3
FTPN CCN Paid	0
FTPN CCN Unpaid	0
CCN Unpaid (No FTPN issued)	0

This Months Pack:- Sep-18

Current Months Cash Calls -

Total Issued	2
Issued & Appealed	2
Re-Issued	0
Withdrawn	2
Revised	0
Issued & Paid on due date	0
FTPN CCN Paid	0
FTPN CCN Unpaid	0
CCN Unpaid (No FTPN issued)	0

Year to Date Cash Call Position -

Total Issued	41
Issued & Appealed	23
Re-Issued	0
Withdrawn	22
Revised	2
Issued & Paid on due date	18
FTPN CCN Paid	0
FTPN CCN Unpaid	0
CCN Unpaid (No FTPN issued)	0


Last Months Cash Collected -

% of Cash Collected at PDD-	99.57%
% of Cash Collected PDD +2	1 00%
Number of FTPN's Issued -	4

Aug-18 - Network Invoices Paid Late

Value	No. Paid Late
<£10,000	0
<£100,000	0
<£500,000	0
>£500,000	0
Total	0

Current Months Cash Collected -



Sep-18 - Further Security Requests

Associated name	Value	No.issued
	<£10,000	
	<£100,000	
	<£500,000	
	<£1,000,000	
	>£1,000,000	
	Total	0

Sep-18 - Network Invoices Paid Late

Value	No. Paid Late
<£10,000	0
<£100,000	0
<£500,000	0
>£500,000	0
Total	0

Year to Date Network Invoices Paid Late

Total Paid Late	0
Total Value Paid Late	0
Count Ntw k A	0
Count Ntw k B	0
Count Ntw k C	0
Count Ntw k D	0
Count Ntw k E	0



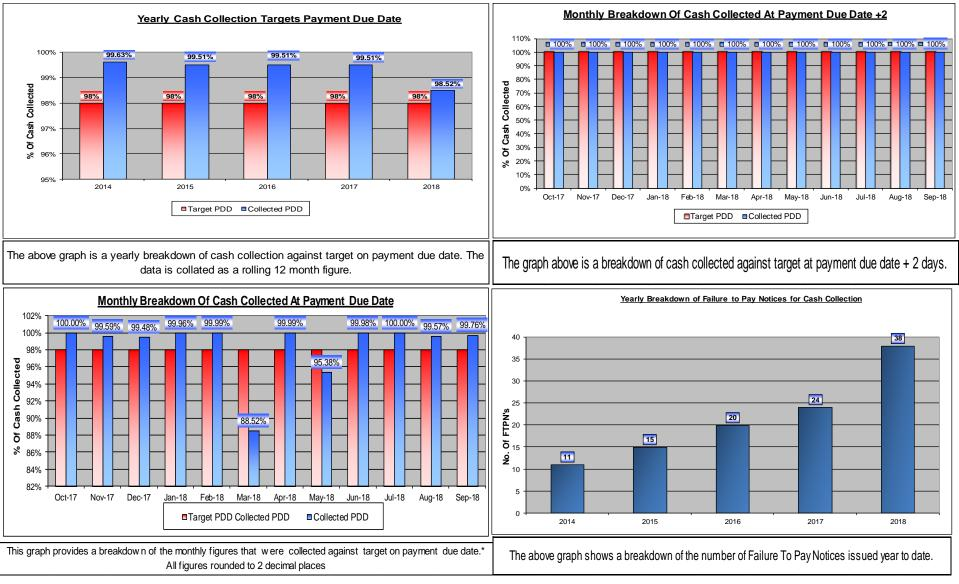
(in slide show view only)

Section 1 - Cash Collection

Cash Collection Stats



(in slide show view only)



Confidential

Page 5 of 17



(in slide show view only)

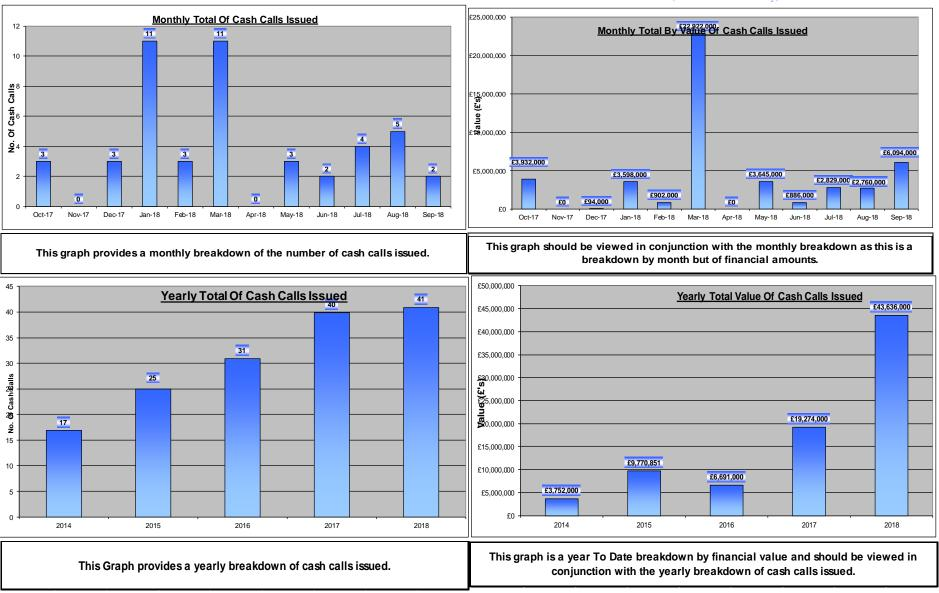
Section 2 - Cash Calls

Monthly & Yearly Analysis

Cash Call Stats



(in slide show view only)



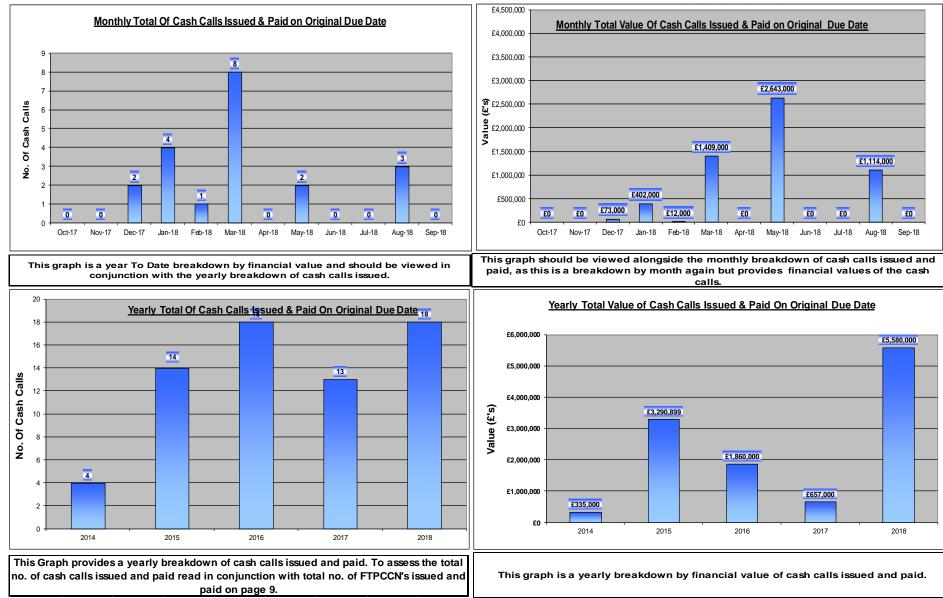
Confidential

Page 7 of 17





Issued & Paid



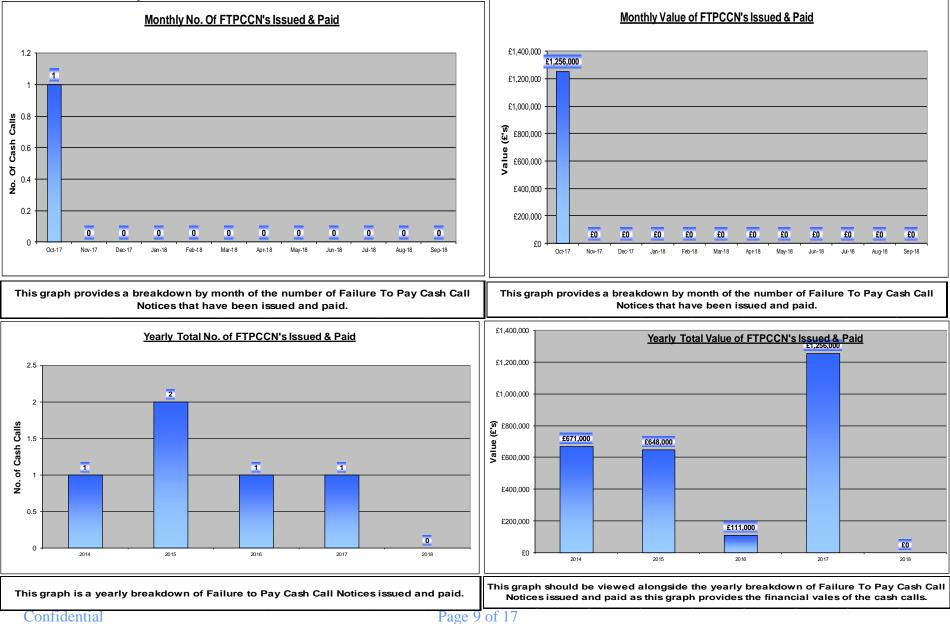
Confidential

Page 8 of 17



slide show view only)

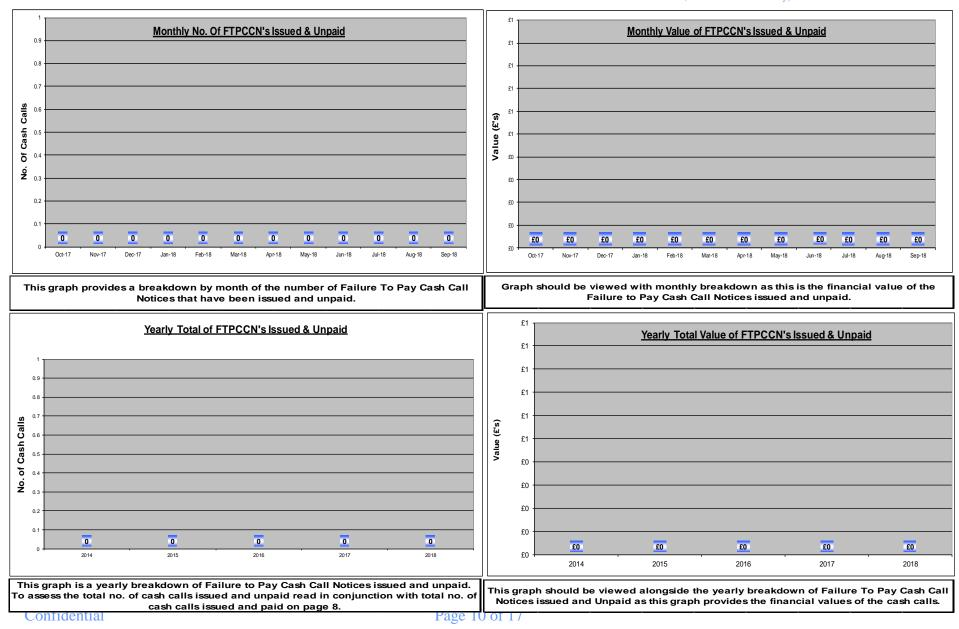
Failure to Pay Cash Call Notices





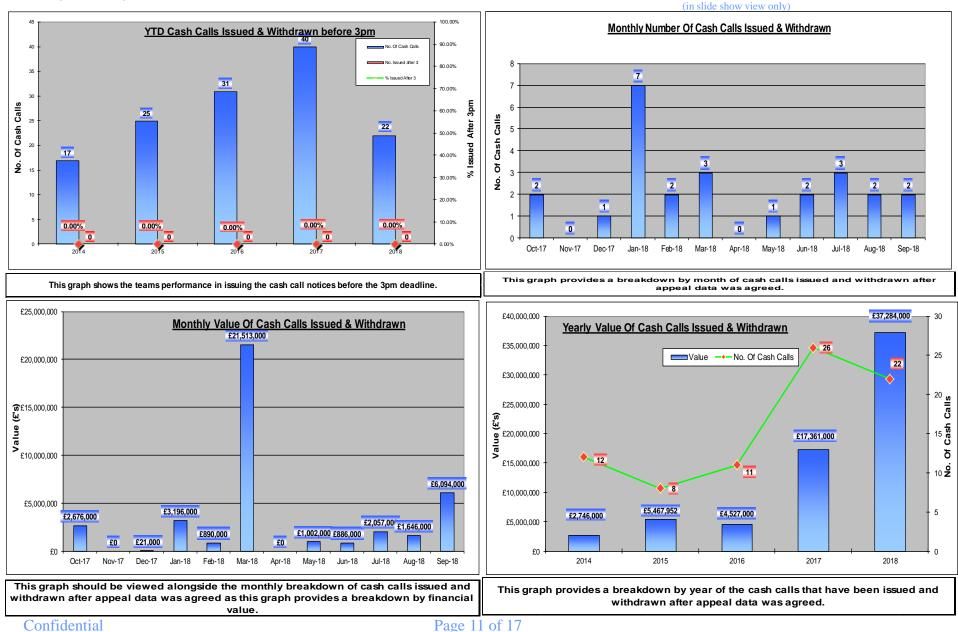
Failure to Pay Cash Call Notices Unpaid

(in slide show view only)



XOSETVE Click on xoserve logo to return to the contents page

Yearly Analysis + Issued & Withdrawn

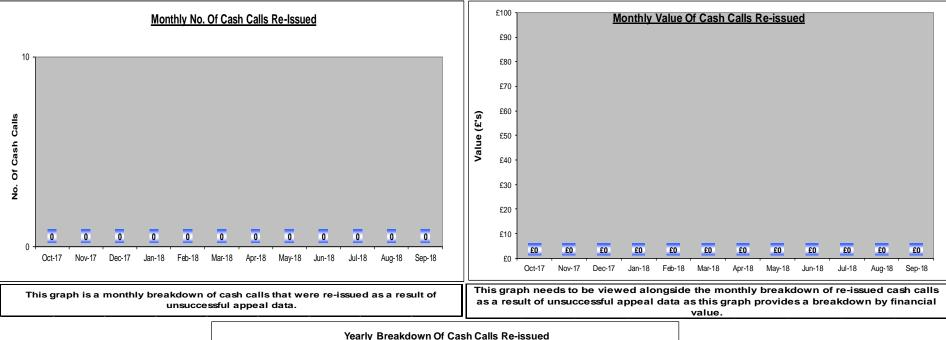


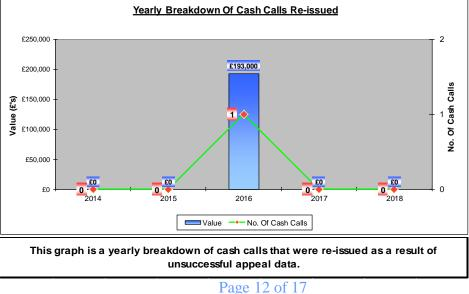


XOSETVE Click on xoserve logo to return to the contents page

Re-Issued Cash Calls

(in slide show view only)





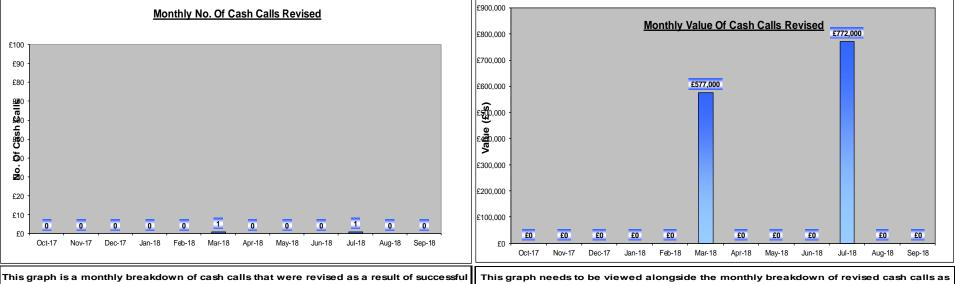
Confidential



Revised Cash Calls

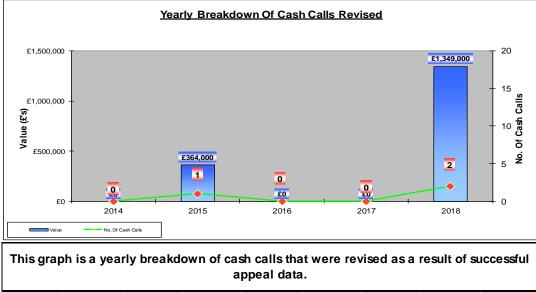


(in slide show view only)



appeal data.

a result of successful appeal data as this graph provides a breakdown by financial value.



Confidential

Page 13 of 17

Issued Cash Calls %



(in slide show view only)

Number of Cash Call Notices:	Ju	ın-16	J	ul-16	Au	g-16	Se	p-16	00	:t-16	Nov-16		
Issued		2		3		2		1		1	8		
Appealed, Withdrawn	1	50%	1	33%	1	50%	1	100%	1	100%	0	0%	
Appealed, Reissued & Paid	0	0%	0	0%	0	0%	0	0%	0	0%	0	0%	
Appealed, Revised & Paid	0	0%	0	0%	0	0%	0	0%	0	0%	0	0%	
Unpaid	0	0%	0	0%	0	0%	0	0%	0	0%	0	0%	
Paid in Full	1	50%	2	67%	1	50%	0	0%	0	0%	8	100%	
Issued after 3pm	0	0%	0	0%	0	0%	0	0%	0	0%	0	0%	
Number of Cash Call Notices:	De	ec-16	1	an-17	Fo	b-17	Ma	r-17	۸n	or-17	Ma	v-17	
Issued		8		0		9		2		2		<u>y-17</u> 1	
Appealed, Withdrawn	4	50%	0	0%	2	22%	2	100%	1	_ 	1	100%	
Appealed, Reissued & Paid	0	0%	0	0%	0	0%	0	0%	0	0%	0	0%	
Appealed, Revised & Paid	0	0%	0	0%	0	0%	0	0%	0	0%	0	0%	
Unpaid	0	0%	0	0%	0	0%	0	0%	0	0%	0	0%	
Paid in Full	4	50%	0	0%	7	78%	0	0%	1	50%	0	0%	
Issued after 3pm	0	0%	0	0%	0	0%	0	0%	0	0%	0	0%	
			1										
Number of Cash Call Notices:	Jun-17		J	ul-17	Au	g-17		p-17		:t-17	Nov-17		
Issued		3		12		1		4		3		<u> </u>	
Appealed, Withdrawn	2	67%	10	83%	1	100%	4	100%	2	67%	0	0%	
Appealed, Reissued & Paid	0	0%	0	0%	0	0%	0	0%	0	0%	0	0%	
Appealed, Revised & Paid	0	0%	0	0%	0	0%	0	0%	0	0%	0	0%	
Unpaid	0	0%	0	0%	0	0%	0	0%	0	0%	0	0%	
Paid in Full	1	33%	2	17%	0	0%	0	0%	1	33%	0	0%	
Issued after 3pm	0	0%	0	0%	0	0%	0	0%	0	0%	0	0%	
Number of Cash Call Notices:	De	ec-17	Ji	an-18	Fe	b-18	Ма	r-18	An	r-18	Ma	y-18	
Issued		3		11		3		1		0	3		
Appealed, Withdrawn	1	33%	7	70%	2	67%	3	27%	0	0%	1	33%	
Appealed, Reissued & Paid	0	0%	0	0%	0	0%	0	0%	0	0%	0	0%	
Appealed, Revised & Paid	0	0%	0	0%	0	0%	1	9%	0	0%	0	0%	
Unpaid	0	0%	0	0%	0	0%	0	0%	0	0%	0	0%	
Paid in Full	2	67%	4	30%	1	33%	8	73%	0	0%	2	67%	
Issued after 3pm	0	0%	0	0%	0	0%	0	0%	0	0%	0	0%	
Number of Cash Call Notices:	Ju	ın-18	J	ul-18	Au	g-18	Se	p-18	00	:t-18	No	v-18	
Issued		2		4		5		2		0	0		
Appealed, Withdrawn	2	100%	3	75%	2	40%	2	100%	0	0%	0	0%	
Appealed, Reissued & Paid	0	0%	0	0%	0	0%	0	0%	0	0%	0	0%	
Appealed, Revised & Paid	0	0%	1	25%	0	0%	0	0%	0	0%	0	0%	
Unpaid	0	0%	0	0%	0	0%	0	0%	0	0%	0	0%	
Paid in Full	0	0%	0	0%	3	60%	0	0%	0	0%	0	0%	

Confidential

Page 14 of 17

Energy Balancing Credit Committee Pack

Security Renewals Monthly



Performance

																CHER	on Ause	110 105	0 10 1010	un to un	ie contei	no puge		
Month of Expiry	No	v-14	De	c-14	Jar	n-15	Fel	Feb-15		Mar-15		Apr-15		May-15		Jun-15		I-15	Aug-15		Sep-15		Oct-15	
Issued		5	1	10	3	3		4		9		12		10		15		5	4 diew ging)		4		10	
No. of Securities renewed After Expiry	0	0%	0	0%	0	0%	0	0%	0	0%	0	0%	0	0%	0	0%	0	0%	0	0%	0	0%	0	0%
No. of Securities Renewed Before Expiry	5	100%	10	100%	3	100%	4	100%	9	100%	12	100%	10	100%	15	100%	15	100%	4	100%	4	100%	10	100%
Securities still pending	0	0%	0	0%	0	0%	0	0%	0	0%	0	0%	0	0%	0	0%	0	0%	0	0%	0	0%	0	0%

Month of Expiry	No	v-15	De	c-15	Jar	n-16	Fel	Feb-16		Mar-16		Apr-16		May-16		Jun-16		-16	Aug-16		Sep-16		Oct	t-16
Issued		4		9	2	2		3		5		4		14		12		12		4	16		13	
No. of Securities renewed After Expiry	0	0%	0	0%	0	0%	0	0%	0	0%	0	0%	0	0%	0	0%	0	0%	0	0%	0	0%	0	0%
No. of Securities Renewed Before Expiry	4	100%	9	100%	2	100%	3	100%	5	100%	4	100%	14	100%	12	100%	12	100%	4	100%	16	100%	13	100%
Securities still pending	0	0%	0	0%	0	0%	0	0%	0	0%	0	0%	0	0%	0	0%	0	0%	0	0%	0	0%	0	8%

Month of Expiry	No	v-16	De	c-16	Jar	n-17	Feb-17		Mar-17		Apr-17		May-17		Jun-17		Jul-17		Aug-17		Sep-17		Oct-17	
Issued	:	3	1	16	2	2	7		7		8		10		11		8		6		13		8	
No. of Securities renewed After Expiry	0	0%	0	0%	0	0%	0	0%	0	0%	0	0%	0	0%	0	0%	0	0%	0	0%	0	0%	0	0%
No. of Securities Renewed Before Expiry	3	100%	16	100%	2	100%	7	100%	7	100%	8	100%	10	100%	11	100%	8	100%	6	100%	13	100%	8	0%
Securities still pending	0	0%	0	0%	0	0%	0	0%	0	0%	0	0%	0	0%	0	0%	0	0%	0	0%	0	0%	0	0%

Month of Expiry	No	v-17	De	c-17	Jar	n-18	Fel	b-18	Ma	r-18	Ар	r-18	Ма	y-18	Ju	า-18	Ju	I-18	Au	g-18	Se	p-18	Oc	t-18
Issued	:	3	1	7	2	2	1	11		6		6	1	3	1	10		7		5	1	14	;	8
No. of Securities renewed After Expiry	0	0%	0	0%	0	0%	0	0%	0	0%	0	0%	0	0%	0	0%	0	0%	0	0%	0	0%	0	0%
No. of Securities Renewed Before Expiry	3	100%	17	100%	2	100%	11	100%	6	100%	6	100%	13	100%	10	100%	7	100%	5	100%	14	100%	2	20%
Securities still pending	0	0%	0	0%	0	0%	0	0%	0	0%	0	0%	0	0%	0	0%	0	0%	0	0%	0	0%	6	80%

Month of Expiry	No	v-18	Dec	:-18	Jar	n-19	Fel	o-19	Ma	r-19	Ар	r-19	Ma	y-19	Ju	า-19	Ju	-19	Aug	g-19	Sej	p-19	Oc	t-19
Issued		5	1	7		1	-	7		4		5	1	12	1	10	;	В		5	1	3	Ę	8
No. of Securities renewed After Expiry	0	0%	0	0%	0	0%	0	0%	0	0%	0	0%	0	0%	0	0%	0	0%	0	0%	0	0%	0	0%
No. of Securities Renewed Before Expiry	0	0%	0	0%	0	0%	0	0%	0	0%	0	0%	0	0%	0	%	0	0%	0	0%	0	0%	0	0%
Securities still pending	5	100%	17	0%	1	100%	7	100%	4	100%	5	100%	12	100%	10	100%	8	100%	5	100%	13	100%	8	100%

Confidential

Page 15 of 17





(in slide show view only)

	2016	2016	2016/17	2016/17	2017	2017	2017/18	2017/18	2018	2018
	Interest charged to Users from April 2016 to September 2016		Interest charged to Users from October 2016 to March 2017**		Users from April	Recovery charges charged to Users from April 2017 to September 2017	Interest charged to Users from October 2017 to March 2017	October 2017 to	Interest charged to Users from April 2018 to September 2018	from April 2018 to September 2018
ADHOC	£20.98	£370.00	£6.30	-£320.00	£3.63	£380.00	-£44.03	-£180.00	-£0.03	-£200.00
ADT	£77.25	£100.00	£0.00	£0.00	£0.01	£40.00	£10.02	£60.00	-£89.64	-£100.00
EBI	£3.23	£320.00	£67.36	£270.00	£56.21	£120.00	£25.16	£1,080.00	£332.92	£770.00
INR	£0.00	£0.00	£0.00	£0.00	£28.26	£270.00	£35.60	£590.00	£238.01	£240.00
TOTAL	£101.46	£790.00	£73.65	-£50.00	£88.11	£810.00	£26.75	£1,550.00	£481.27	£710.00

- Figures are cumulative and calculated by Reference Rate + 8% as per Late Payment of Commercial Debt Act 1998

- Plus Recovery charge based on original value of invoice paid late (Not charged for Late Credit Payment to Users)

* Charges up to October 2017 to March 2018 were processed and issued on the May 2018 Energy Balancing Invoice which was issued on 3rd July 2018.

** - Due to issues with credit values not being issued on time the credit value interest and recovery charges have netted the interest charges and recovery charges for October 2016 to March 2017

Financial Institution Aggregate



<u>Limits</u>

(in slide show view only)

Data Correct as of: 11/10/2018

	Available Head
Bank	room %
BNP Paribas	5.17%
Sumitomo Mitsui Banking Corporation	14.24%
ING Bank N.V.	15.43%
Credit Agricole Corporate and Investment Bank	17.56%
SEB	31.26%
Mizuho Bank, Ltd.	40.64%
Lloyds Bank Plc	44.48%
Landesbank Hessen-Thueringen GZ	44.93%
Societe Generale	46.51%
HSBC Bank plc	49.27%
Standard Chartered Bank	50.36%
JPMorgan Chase Bank, N.A.	53.10%
Santander UK PLC	66.80%
Barclays Bank PLC	72.54%
DBS Bank Ltd.	73.39%
Nordea Bank Finland Plc	73.80%
Natixis	75.40%
Svenska Handelsbanken AB	91.71%
DZ BANK AG	93.93%
MUFG Bank Ltd	94.14%
DNB Bank ASA	96.88%
Citibank, N.A.	97.32%
Rabobank	99.96%
Royal Bank of Canada (London Branch)	100.00%

*Please note that this list is not exhaustive of acceptable Financial Insitutions

An Irrevocable Standby Letter of Credit may be issued from any financial institution with a long term credi rating of not less than A3 provided by Moody's Investors services or such equivalent rating by Standard and Poors Corporation (where such rating conflict the lower of the two ratings will be used.)

** Please note Bank of Tokyo-Mitubusi UFJ, Ltd has now changed names to MUFG Bank Ltd

Confidential

Page 17 of 17